Lubrication Unit MS Series

Patented

Linear Bushings with Lubrication Unit MX

Single / Double / Flanged Single

Long Term Maintenance Free Lubrication Unit MX Characteristics and Features

Features of Lubrication Unit MX

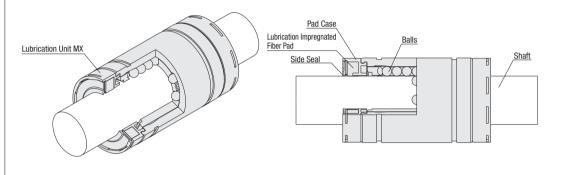
· Extended maintenance period

Long durability of lubrication performance has resulted in significant reduction of maintenance load especially with machines and equipment environments where applying grease is not easy.

- · Environmentally friendly system Proper amount of lubricant to ball rolling surface at right time makes the system environment-friendly.
- · Cost advantage Contributes to reduction of maintenance costs and product troubles caused by failing to lubricate.
- · Reduced manufacturing steps

No need to fill with grease prior to use because the product is already filled with Lithium soap-based grease in addition to the built-in lubrication unit.

Structure of Lubrication Unit MX

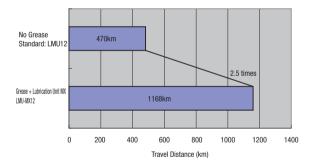


Lubrication Unit MX has a fiber pad containing the lubricant. Capillary action allows appropriate supply of lubricant to contact surfaces. Therefore, oil film is always formed between balls and shaft so that service intervals is extended significantly.

2.5x durability with a little cost addition to the Standard Type

Endurance Test Result

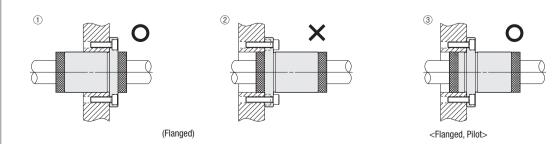
Handling Cautions



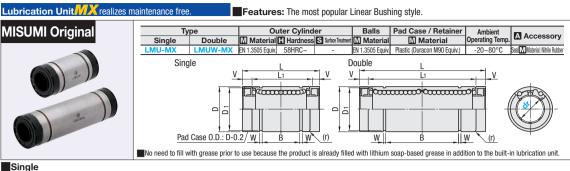
<Test Condition> Sample : Linear Bushing LMU12 with Anti-rust oil, Linear Bushing with Lubrication Unit LMU-MX12 206N (50% against Basic Dynamic Load Applied Load Rating 412N) Average Speed : 42m/min(0.7m/sec) Stroke 100mm : Grease, initial filling only (LMU–MX12 only) : EN 1.3505 Equiv. 58HRC Lubricant : EN 1.3505 Equiv. Shaft Material 24 hours, continuously operated With 50% of basic load rating applied for testing, the Lubrication Unit MX Type has shown a 2.5 times higher durability

performance compared to the one without the MX lubrication unit *The data above are for reference only, and not guaranteed by

the manufacturer. The data was revised to the above since the 2007 catalog after the safety margin was confirmed by increased test data points.



• When mounting flanged lubrication unit type, do not use the lubrication unit case as a pilot as shown in (2), as that may damage the case. Instead, use the Flange Type with Pilot as shown in ③ . Do not disassemble as that may cause failures.



Part Number						L1		— v		Б		w	D1	(r)	Eccentric		T Dasic LO	au naung	
Туре	dr	Tolerance			L		Tolerance			Tolerance			5	(1)	(Max.)	Balls	C (Dynamic) N	Co (Static) N	(g)
	10	0	19	0	39	29		5	19.4	1		1.3	18	0.4			372	549	35
LMU-MX	12	-0.009	21	0.013	41	30	0	5.5	20.4	l 0	L		20		0.012	4	412	598	45
	16	-0.009	28		49	37	7 -0.2	6	23.3		Γ	1.6	27	0.8			775	1180	80
	20	0	32	0	56	42		7	27.3	3		1.0	30.5			5	882	1370	109
	25	0.010	40	-0.016	77	59	9	9	37.3	}		1.85	38	0.	0.015		980	1570	255
	30	-0.010	45 -0.016	84	64	4	10	40.8			1.00	43				1570	2740	286	
	35	0	52	0-0.019	92	70	-0.3	11	45.3	0	Γ	2.1	49	1.5	0.020	6	1670	3140	453
	40	0.010	60		104	80		12	56.3	3	L		57	-			2160	4020	687
	50	-0.012	80	-0.015	128	100		14	68.8	3		2.6	76.5				3820	7940	1763
Double	Double																		
Part Number			D			L1		v E		B W		D1	()			Basic Load		Allowable tatic Moment	Mass
Туре	dr	Tolerance	Tolerance		-		Tolerance	v	Tolerance		vv	Di	(r)	(Max.)	of Balls	C (Dynamic) N C	o (Static) N	(MoN·m)	(g)
	10	0	19	0	65	55		5	41.4	0	1.3	18	0.4			588	1100	7.24	66
	12	-0.010	21	-0.016	68	57	0 -0.3	5.5	43.4	-0.5	1.3	20		0.015	4	657	1200	10.9	84
	16	-0.010	28		82	70		6	49.8		1.6	27	0.8			1230	2350	19.7	152
	20	0	32	0	94	80		7	57.8		1.0	30.5			5	1400	2740	26.8	191
I BALINAT BAY						440		0	70.0							1500			
LMUW-MX	25	-0.012	40	-0.019	130	112		9	78.3		1 85	38		0.020		1560	3140	43.4	459

-0.6

-04

● For Precautions for Use, see ■ P.303

kgf=Nx0.101972

3163

Benin Lond Dation In

Lubrication Unit

-0.015

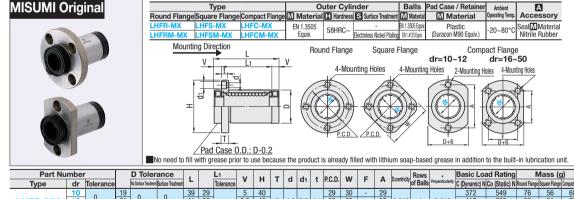
-0.022

Features: Easy to assemble with bolt-on flanges.

2.1 49

1.5

0.025



	10	0	19	0	0	39	29		5	40					29	30	-	29				372	549	76	56	68	
LHFR-MX	12	0,000	21	-0.016	-0.021	41	30	30	5.5	42	6	4.5	7.5	4.1	32	32	-	32	0.012	4	0.012	412	598	80	61	72	
LHFS-MX	16	-0.005	28	-0.010	-0.021	49	37		6	48					38	37	22	31				775	1180	127	111	119	
LHFC-MX	20	0	32	0	0	56	42		7	54	0	5.5	0	5.1	43	42	24	36		5		882	1370	191	156	178	
	25	0,010	40	0.010	-0.019	-0.025	77	59	±0.3	9	62	0	5.5	9	5.1	51	50	32	40	0.015		0.015	980	1570	359	319	344
	30	-0.010	45	-0.019	-0.025	84	64		10	74	10	6.6	11	6.1	60	58	35	49				1570	2740	494	399	412	
LHFSM-MX	35	0	52	0	0	92	70		11	82		0.0		0.1	67	64	38	55		6		1670	3140	678	588	603	
LHFCM-MX	40	0 -0.009 -0.010 0 -0.012	60	-0.022	-0.030	104	80		12	96	13	9	14	0.1	78	75	45	64	0.020		0.020	2160	4020	1093	913	946	
	50	-0.012	80	-0.022	-0.030	128	100		14	116	13	9	14	0.1	98	92	56	80				3820	7940	2263	2063	2100	
For Precautions	for Use.	see 🔤 P.3	303. (Select	Height-ad	liustir	na Spa	acers for	r Fland	ed Bu	shind	as fro	n 🖻	P.3	30.					*Pe	rpendicularity	of D to flange	mounting surf	ace k	gf=Nx0.	101972	

	Straight	t Single	Straight	Double		Round	Flange			Square	Flange		Compact Flange				
dr	LMU		LMUW-MX		LHFF		LHFRM-MX			S-MX	LHFS		LHFC-MX		LHFCM-MX		
ur	Unit Price	Volume Discount Rate	Unit Price	Volume Discount Rate	Unit Price	Volume Discount Rate											
	1 ~ 9 pc(s).	10~20 pcs.	1 ~ 9 pc(s).	10~20 pcs.	1 ~ 9 pc(s).	10~20 pcs.											
10																	
12																	
16																	
20																	
25																	
30																	
35																	
40																	
50																	

Tor orders larger than indicated quantity, please request a quotation

Ordering Example IFR-MX1 ous Grease Application Services are not applicable

Part Number